

Michel César

DESCRIPTION

Edge 610, 2 Drawer Wall-Hung Vanity

PRODUCT CODE

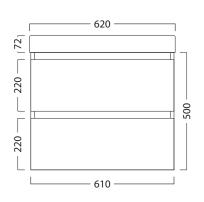
EG610D2 / EG610D2CC / EG610D2T

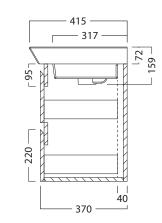


Dimensions	W 620 x H 572 x D 415 (mm)
Finishes	White Gloss, Custom Colour* Paint or Timber Veneer
Тор	Ceramic top with integrated (centred) basin.
Handle	Handleless design
Origin	New Zealand made cabinetry
Features	2 Drawer (soft-close) wall-hung vanity, with a slim depth of only 370 mm. Painted finishes are polyurethane or UV based. Making it harder and more durable than lacquer finishes. Timber Veneer finishes are 100% natural, each with variation in grain and colour. All are stained then sealed with a protective UV finish.

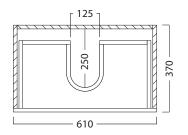
TECHNICAL DRAWINGS





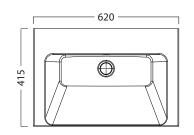


Drawers





Side



NOTES

*Additional Cost. Tapholes come pre-drilled. Accessories not included. Drawing indicates the technical measurement only and is not a reflection of how the product will look. Sizes are nominal only. All drawings in millimeters. Drawings not to scale. Sept 2024