FLOATING SHELF /


LAU\DRY

DESCRIPTION

Modern Laundry Floating Shelf 300

PRODUCT CODE

LS30 / LS30T / LS30CC



Dimensions W 300 x **H** 25 x **D** 270 (mm)

Finishes White Gloss Paint, Timber Veneer* or Custom

Colour* Paint.

Origin New Zealand made cabinetry.

Features • The paint used on our products is polyurethane or

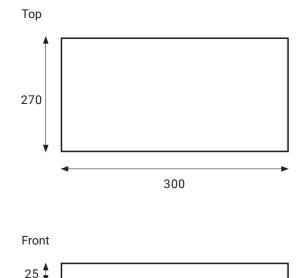
UV based. Our high-tech process means each panel is painted and heated at least five times, for our

signature hard paint finish.

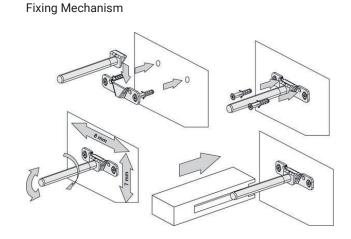
• Timber veneer finishes are 100% natural, so each have variations in grain and colour. All come stained

and sealed with a protective UV finish.

TECHNICAL DRAWINGS



300



NOTES

*Additional Cost. Accessories not included. See our website for product prices. Drawing indicates the technical measurement only and is not a reflection of how the product will look. Sizes are nominal only. All drawings in millimeters. Drawings not to scale. Oct 2024.