



DESCRIPTION

Sharp 1040, 2 Drawers, Wall-Hung

PRODUCT CODE SH104D2WH / SH104D2WHM

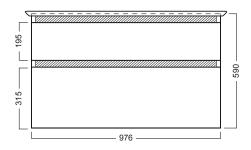


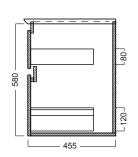
Dimensions	W 1040 x H 590 x D 475 (mm)
Finishes	White Gloss Paint or Melamine
Basin	Ceramic top with intergrated basin & overflow
Handleless	Recessed rail to match finish (Melamine or White Gloss Paint) or contrasting aluminium centre rail (Silver or Black).
Origin	New Zealand made cabinetry.
Features	2 Drawers with soft-close.White Paint - The paint used on our products is polyurethane or UV based.

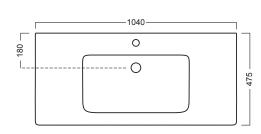
pressure laminate.

TECHNICAL DRAWINGS

Front Side Top Down

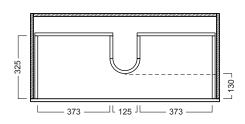




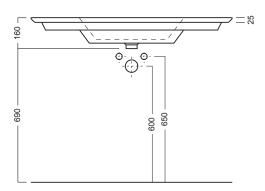


· Melamine - Our wood look melamine is a low-

Drawers



Top Side



NOTES

*Additional Cost. Accessories not included. Drawing indicates the technical measurement only and is not a reflection of how the product will look. Sizes are nominal only. All drawings in millimeters. Drawings not to scale. Sept 2024.