

DESCRIPTION

Sharp 900, 1 Drawer, Wall-Hung



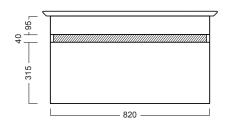
PRODUCT CODE SH90DWH / SH90DWHM

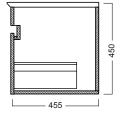


Dimensions	W 900 x H 475 x D 475 (mm)
Finishes	White Gloss Paint or Melamine
Basin	Ceramic top with intergrated basin & overflow
Handleless	Recessed rail to match finish (Melamine or White Gloss Paint) or contrasting aluminium centre rail (Silver or Black).
Origin	New Zealand made cabinetry.
Features	 1 Drawer with soft-close. White Paint - The paint used on our products is polyurethane or UV based. Melamine - Our wood look melamine is a low- pressure laminate.

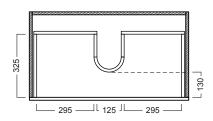
TECHNICAL DRAWINGS

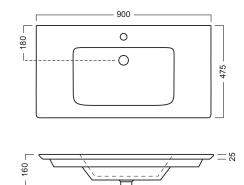
Front





Top Down





NOTES

*Additional Cost. Accessories not included. Drawing indicates the technical measurement only and is not a reflection of how the product will look. Sizes are nominal only. All drawings in millimeters. Drawings not to scale. Sept 2024.

Side

Тор