TRIM 500 BASIN /

DESCRIPTION

Trim 500 Basin



PRODUCT CODE

TRIM.005

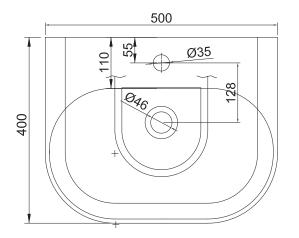


FEATURES

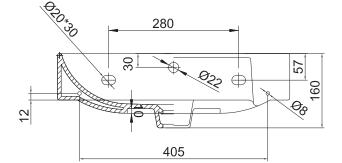
Dimensions	W 500	x H 160	x D 400	(mm)
Finish	Ceramic (White Gloss).			
Basin	Ceramic basin with overflow.			
Features	 Crafted from ceramic, which is easy to clean to suit both traditional and modern bathrooms. Round edges in a symmetrical shape Oval basin bowl for smooth flow of water. Meets Accessible Care requirements Basin edge for additional storage. 			

TECHNICAL DRAWINGS

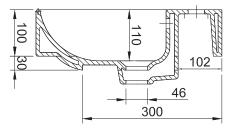
Top Down



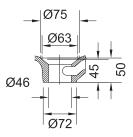
Side Section



Side Section



Waste Section



NOTES

Overall basin dimensions may vary ±2% due to the firing process. See our website for product prices. Drawing indicates the technical measurement only and is not a reflection of how the product will look. Sizes are nominal only. All drawings in millimeters. Drawings not to scale. January 2025.

AUCKLAND / 4-8 Ace Place, Kingsland 09 309 9109 CHRISTCHURCH / 86 Wigram Road, Wigram 03 343 0969 / BATHCO.CO.NZ